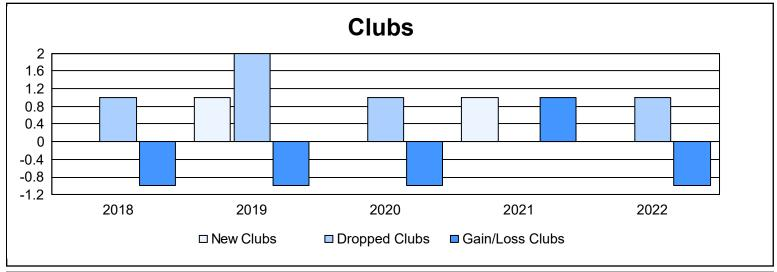
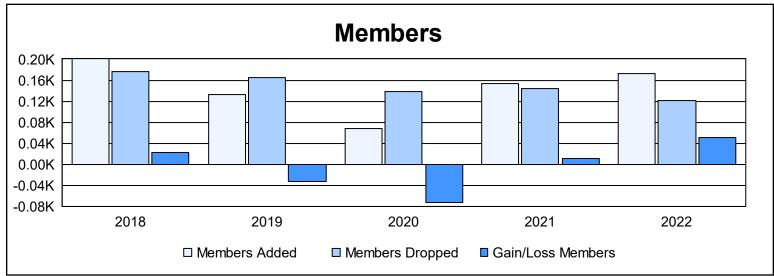
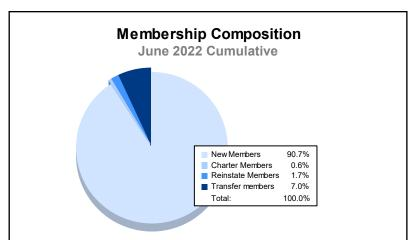
District LA 2

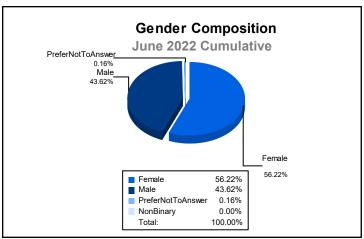
As of June 2022 Cumulative

Year	New Clubs	Dropped Clubs	Gain/ Loss Clubs	New Members	Charter Members	Reinstate Members	Transfer Members	Total Member Added	Total Members Dropped	Gain/ Loss Members
2017-2018	0	1	-1	155	2	40	3	200	177	23
2018-2019	1	2	-1	104	22	0	6	132	165	-33
2019-2020	0	1	-1	64	0	3	0	67	139	-72
2020-2021	1	0	1	113	34	5	1	153	143	10
2021-2022	0	1	-1	156	1	3	12	172	121	51
Average	0	1	-1	118	12	10	4	145	149	-4









MBR0065 Page 2 of 2 9/12/2022 2:35:15PM